Portfolio

Product Screenshots
Steve Moore

Joingo

Joingo, LLC Feb 2014 - Apr 2016

I was a senior JavaScript UI developer for a browser-based Mobile Brand Engagement and Marketing enterprise application, using the ExtJS UI framework. I used Sencha Architect (a WYSIWYG IDE) in order to rapidly prototype and implement complex UI layout and interaction.

Home Page

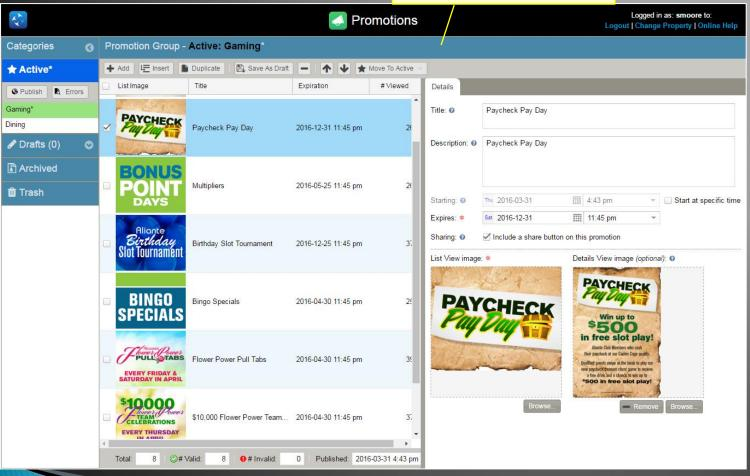
Sole responsibility for the design and development for these three applications, written in JavaScript using ExtJS UI libraries and Sencha Architect as the IDE.

Responsible for helping to enhance and maintain



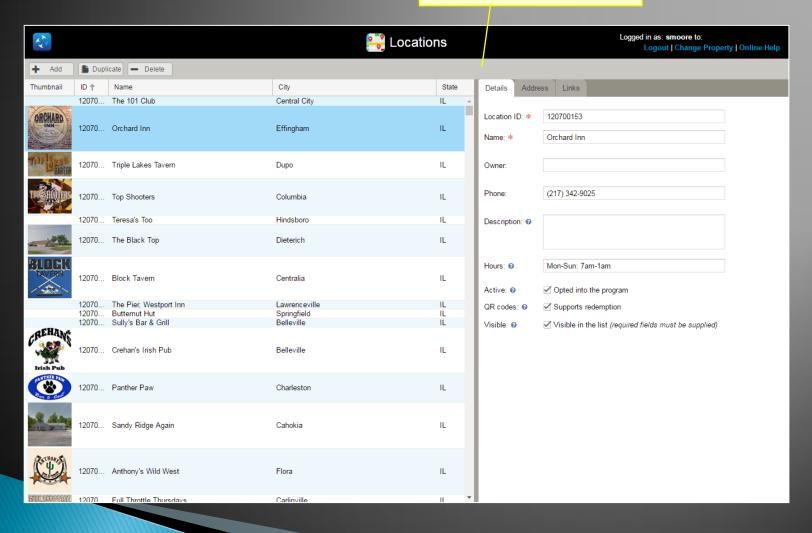
Promotions App

Sole responsibility for the design and development of a tool that allows customers to manage promotions sent to patrons' mobile devices.

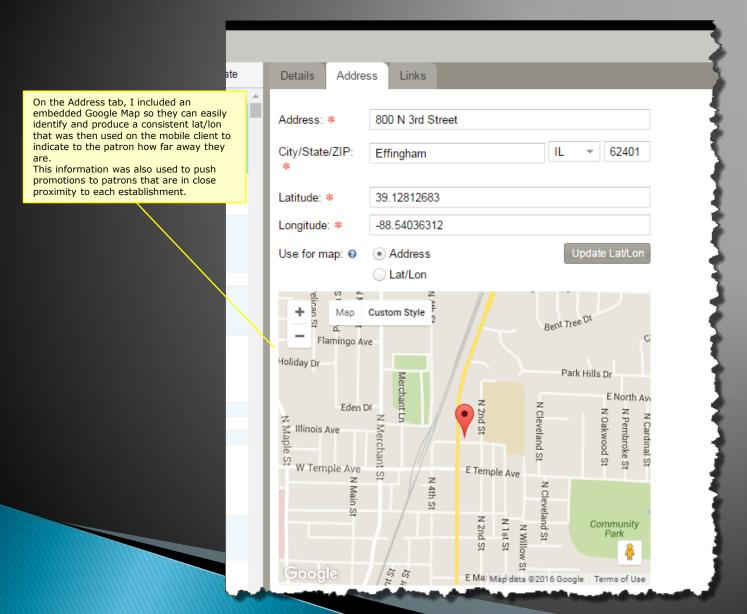


Locations App

Sole responsibility for the design and development of a tool that allows customers to manage their customer's locations.

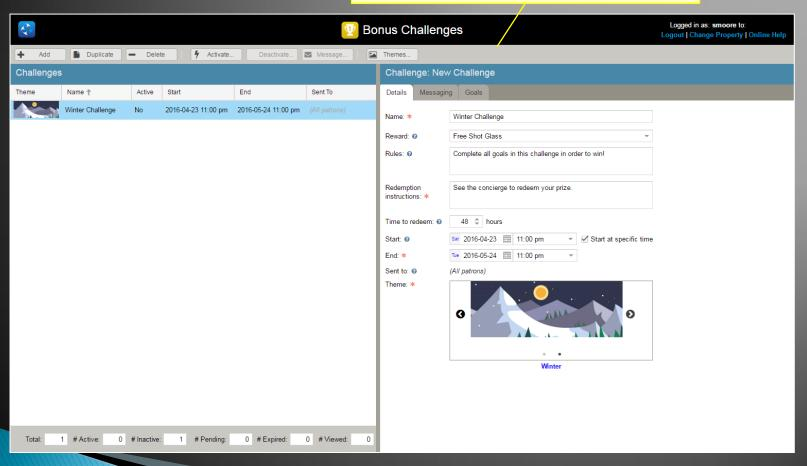


Locations - Address Tab

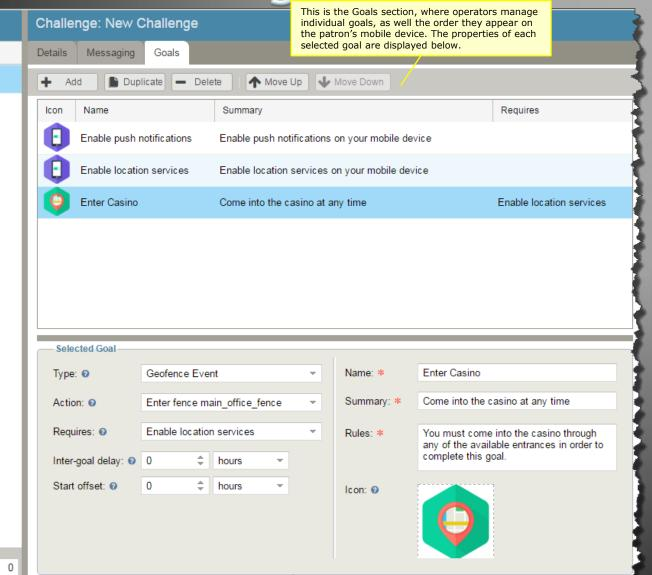


Bonus Challenges App

Sole responsibility for the design and development of a tool that allows customers to manage "challenges", tasks that involve individual goals the patron must achieve in order to earn a reward. It is used to incentivize patrons to more frequently monitor their devices and keep the mobile app running, which also gains them access to promotions and other types of offers.



Bonus Challenges - Goals Tab



EyeXam

June 2013 – May 2015

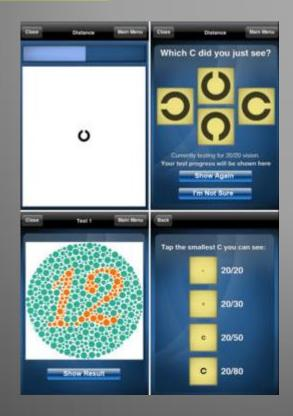
I was product strategist and UI designer on a consulting basis to help with the creation and launch of a new version of their mobile eye health management application.

I also designed two individually-branded mobile apps for eye health companies under the Global Eyeventures umbrella, using EyeXam's style and general workflow.

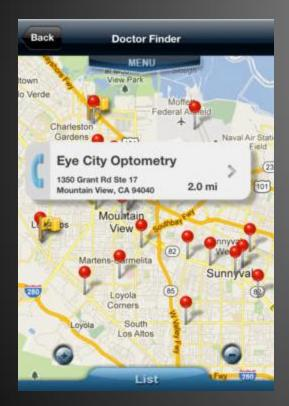
Screenshots - EyeXam

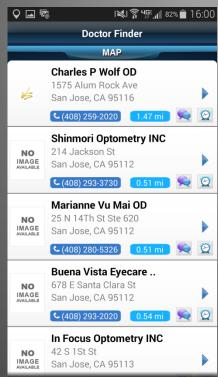
Helped with layout strategies for different device display densities and usability in several of the major touchpoints.





Screenshots - EyeXam







Screenshots - Calhoun Vision

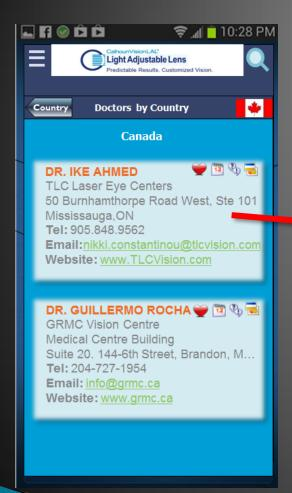
Their product helped people with cataracts. On the splash screen, the rectangle was actually an oval that started out small and gradually expanded while the app was booting up, thereby simulating the utility of their offering. (This graphic was the design spec) Designed a custom-branded app for Calhoun Vision, leveraging the content and workflow inherent in their web site. Used some of EyeXam's look-and-feel in order to leverage already-built components.



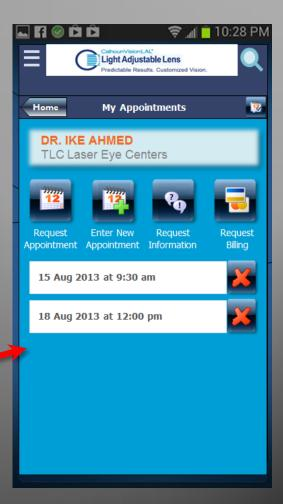




Screenshots - Calhoun Vision







Streamliner

>>> Realization Technologies Feb 2013 - Feb 2014

I was the product strategist, UI designer, and JavaScript (ExtJS UI) developer on a contractual basis to help with the creation and launch of a new project management application.

See video of Streamliner here: http://vimeo.com/84638619

Note: The overall styling had not yet been implemented when these screenshots were taken. What is displayed was considered temporary until a SASS-based theme could be implemented.

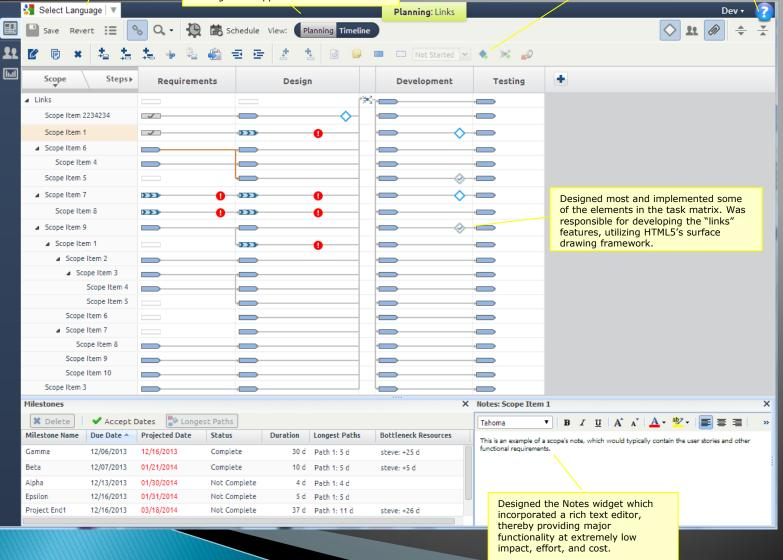
Planning

Incorporated the Google Translator widget.

Designed and refined most of the UI elements and interaction in this browser-based, highly-interactive project management application.

Designed and implemented the Tip Wizard, which walks the user through the available operations in each view.

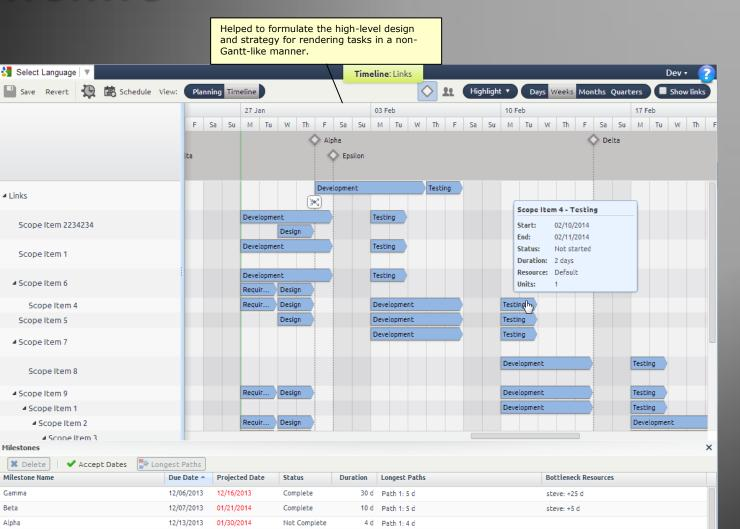
Created most of the iconography.



Timeline

Epsilon

Project End1



5 d Path 1: 5 d

37 d Path 1: 11 d

steve: +26 d

01/31/2014

03/18/2014

Not Complete

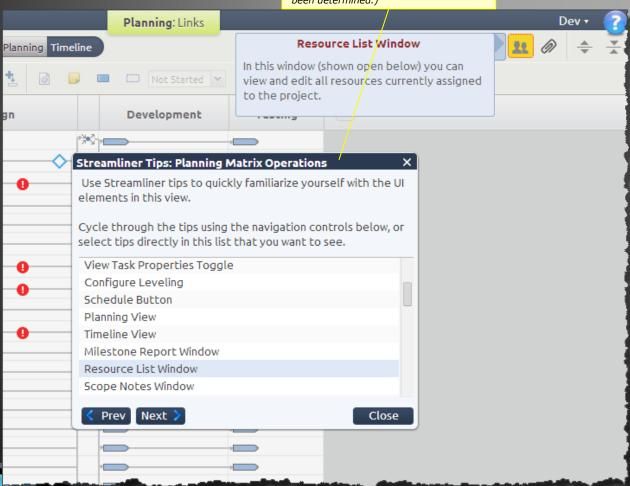
Not Complete

12/16/2013

12/16/2013

Tip Wizard

Designed and developed a type of help that identifies and explains each major UI element in the view, typically for novice users. (Final styling had not yet been determined.)



NGenius Product Line

NetScout Systems, Inc. 2008 – 2013

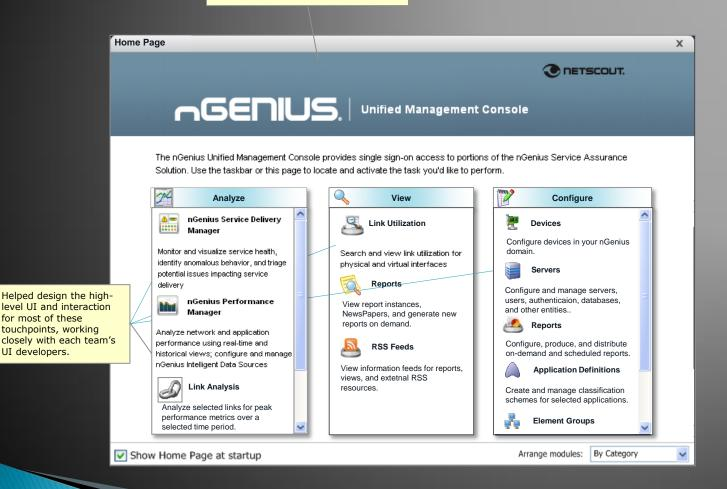
I was the corporate-wide Usability Team lead and UI architect for 14 point products, some of which are shown here when they were implemented in Adobe Flex, and some in their migration from Flex to HTML/JS/CSS.

(Only these screenshots were available online and are not representative of their look-and-feel at the time I left -- they show the Flex versions, not the new HTML versions.)

Unified Management Console

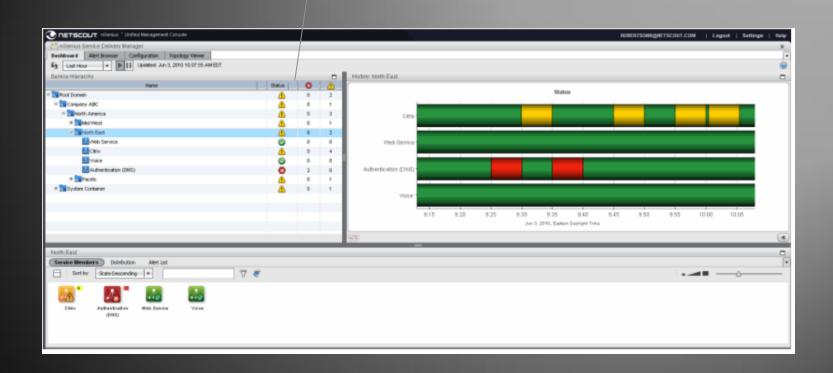
Designed the top-level UMC containing multiple categorized touchpoints.

UI developers.



Service Delivery Manager

Designed the 3-pane master/slave hierarchy, along with the detailed information in each panel for monitoring network performance.



Service Delivery Manager

Alert Summary Designed the liquid layout to maximize information and usability on different screen resolutions and sizes. THETSCOUT Alert D Application Usage over Time PM DE C Top At. Hosts AN DECE A Warring W62 ENT SITE Of the Rate WB2-ENT toffection Bit Rate Analytics Турк From 15 min namples 1 hour renolution Standard Server: 110.10.5.221.110.10.5.221) 101.110.161.23 Source 101.118.162.138 110:10.5.223.8 P.Address: 101.110.162.140 Ain 2, 2010 1:35:00 PM EDT 101.110.162.13 Direction Defections 101.110.160.157 Least Updated: increased utilization in a tong-term window by 101.110.246.1 application Citrix with a data of 14 37%. 101.110.162.108 101.110.246.2 Acknowledged [3] B July 2, 2010, 1:00 FM - 2:00 PM, Earlest Englight Time May 21, 2010 to Jun 0, 2010. Camer Daylight Time (4) PM (IIIL) (III Top AL Conversations WE2-ENT 1:RECIris: Bit Rate From 15 min samples Direction Dist.+ths Bro-MDet 1750, 101 Del 5 1750, 101 WO FIN (10.101246.07109.191.97140 Jan 2, 2010, 100 PM, 2/05 PM, Earlier Deslight Time

Sniffer Intelligence

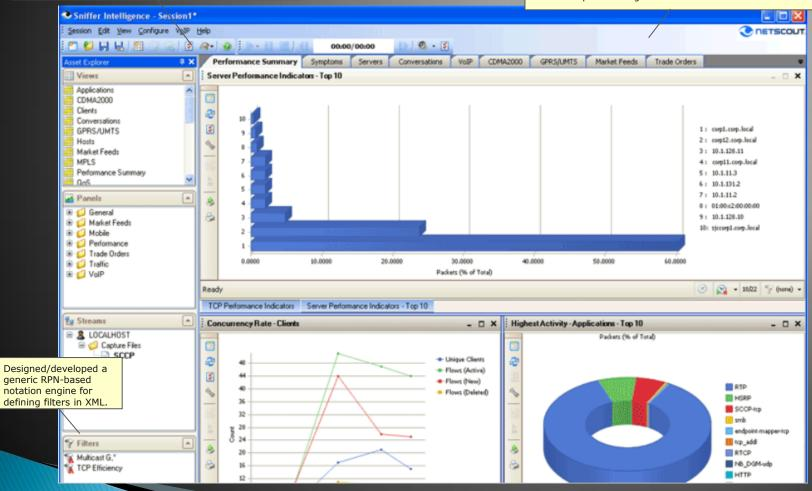
>>> Network General¹ 2005 – 2008

I was the software architect, UI designer, tech lead, and lead developer for the new version of their "Sniffer" product – a C#/.NET modular, extensible application, from which three additional products were created with very little additional effort.

Main Application View

Ground-up development effort to replace their old Sniffer product.

Designed all UI and front-end software, with a plug-inbased architecture feeding off XML "personality" files. Developed most of the UI here, including the "shell", the Asset Explorer, the individual tabs and panels w/toolbars. Also developed the underlying XML-based serialization and workspace management.

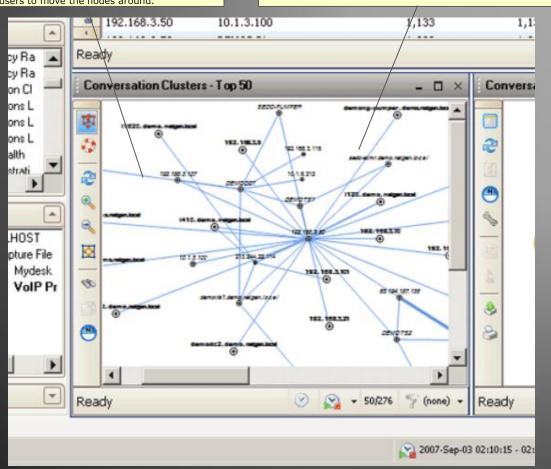


Cluster Diagram

Designed/developed this unique rendering of conversation activity between hosts detected in the packet stream.

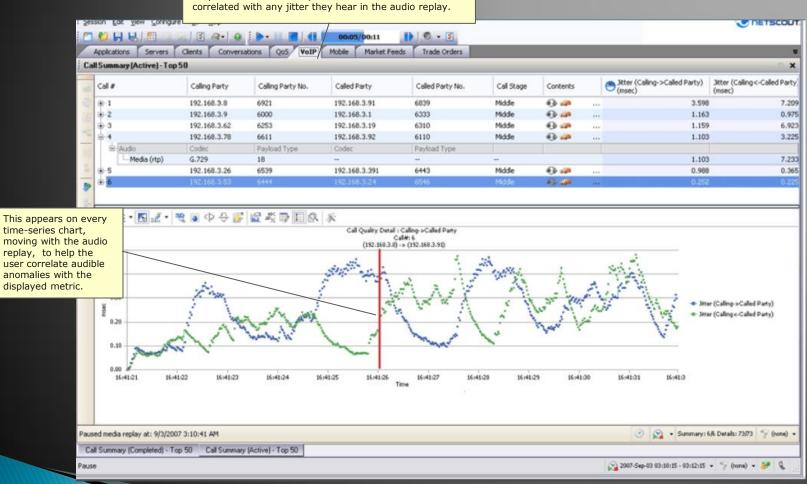
It showed UP addresses and strengths of connections, allowing users to move the nodes around.

It is a "Force-Directed Layout" -- a metaphor for forces in the physical world to create layouts with more radial symmetry. Nodes are considered to have electrical charges which are mutually repulsive. Links are considered to act as springs which tend to hold the connected nodes together.



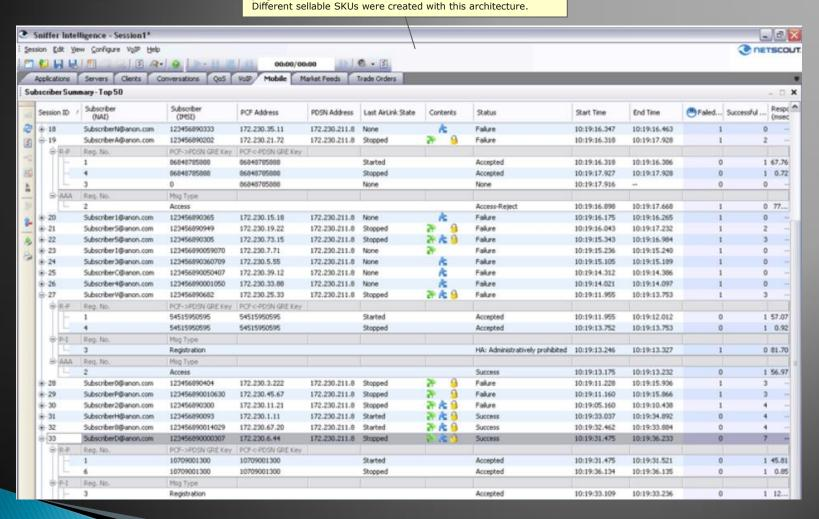
Voice Replay

Designed/developed this mechanism for the user to select a call, then replay it (w/audio), and at the same time, they can see whether any of the charts show anomalies correlated with any litter they hear in the audio replay.



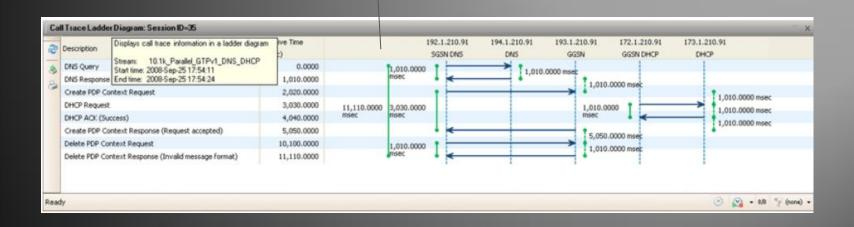
Mobile intelligence Plug-In

Because I designed the base product to be a plug-in-based "host", different products could be created depending on which plug-ins were installed.

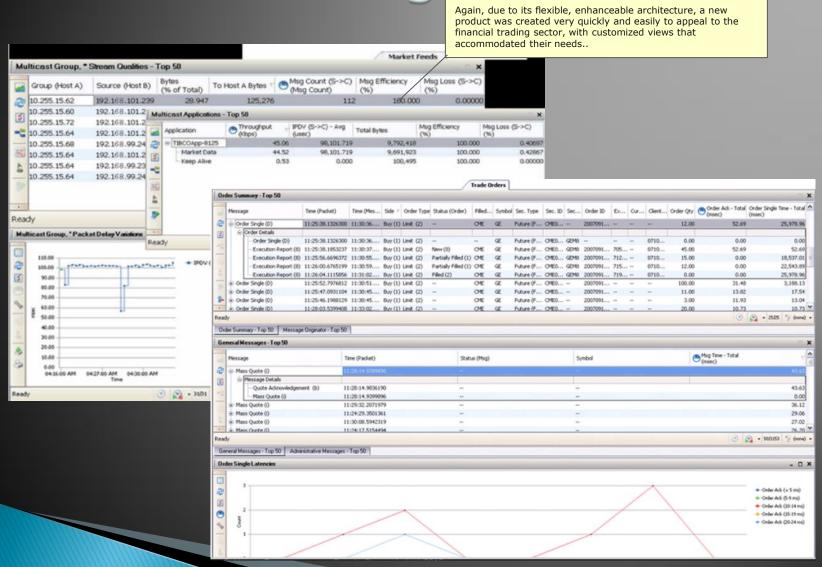


Call Trace Ladder Diagram

There was a Flex-based development effort in one product group, so I figured out how to incorporate the Flex component into C#/.NET as a custom chart inside one of our display panels. It appeared as a native Windows component, and we saved money, while increasing maintainability, enhanceability, and quality.



Financial Intelligence Plug-In



FilterBuilder

Designed and implemented a visual "filter builder", featuring filter elements wired together with logical operators.

